

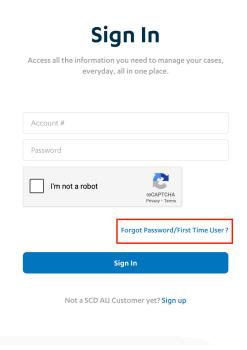
STEPS TO UPLOAD ORDERS TO YOUR MYSCD PORTAL



1. Go to https://my.scdlab.co.nz/login

2. Enter your SCD account number and password.

If you don't know your password, re-set by pressing "Forgot Password/ First Time User"

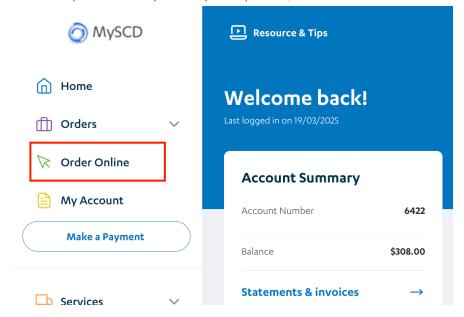


When asked to enter your practice phone number, please enter the area code and phone number as shown below, and tick "I'm not a robot".

Enter your SCD AU account and phone details to setup your password 1234 02 8062 9800 I'm not a robot Reset Password Back to login



3. Once you access your MySCD portal, click on "Order Online" on the left side menu



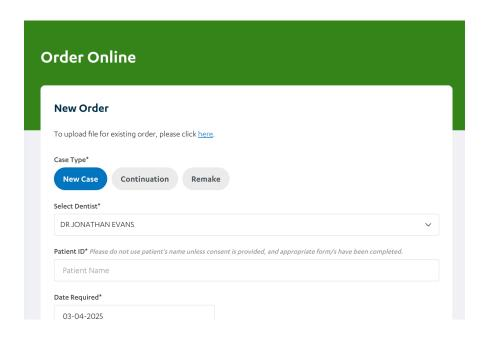
4. Select the type of case.

New case or Continuation/Remake case

5. Select dentist name from the filter, add patient's name or ID, and the date you require finished order back in your practice.

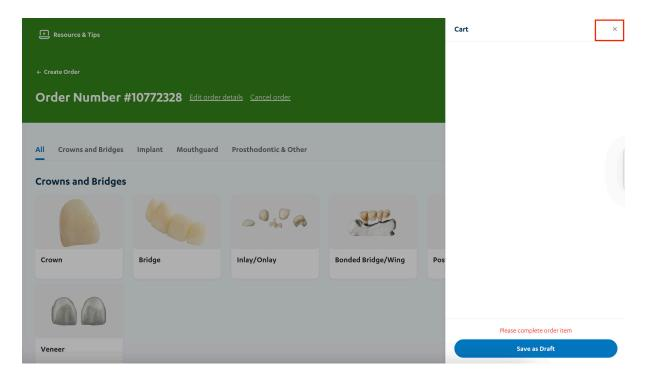
Please note: This should not be the date of the patient's appointment.

Then press 'Create Order' button.





You can either save as draft or close that option and continue if you need to submit your order on the spot.

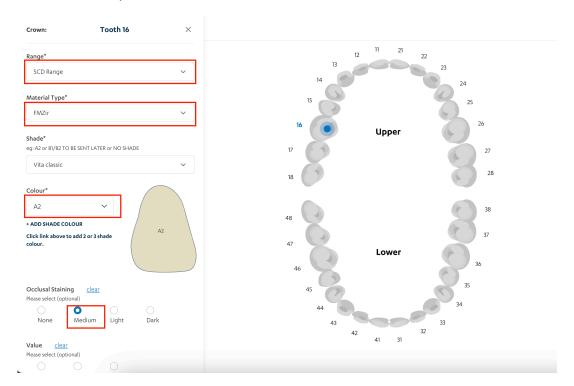


6. Select type of work

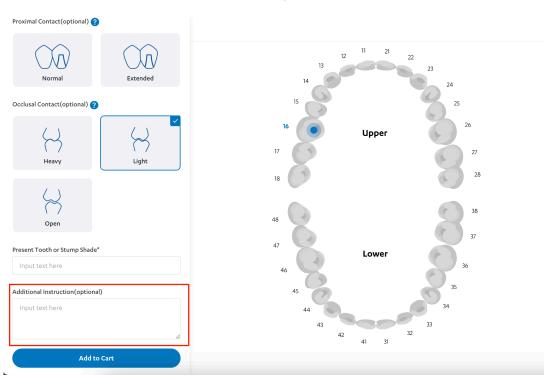




7. Select tooth, and additional items for the case.

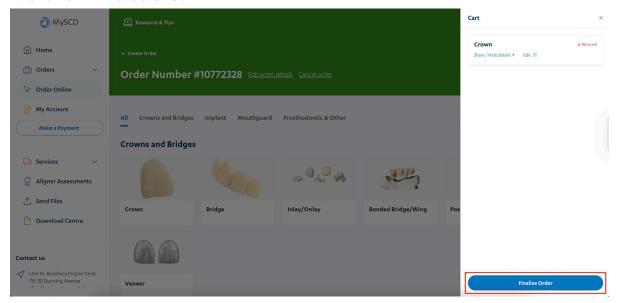


8. Add additional instructions if needed, and click "Add to cart."



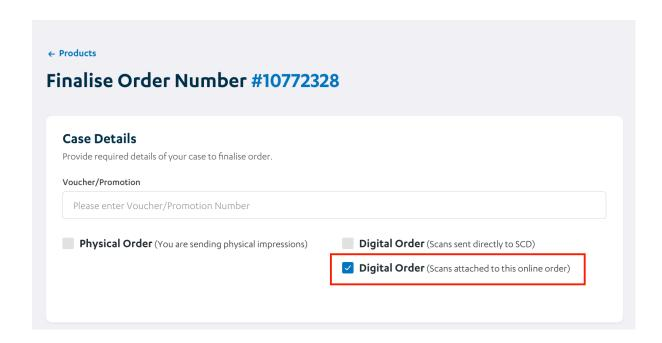


9. Click on "Finalise Order"



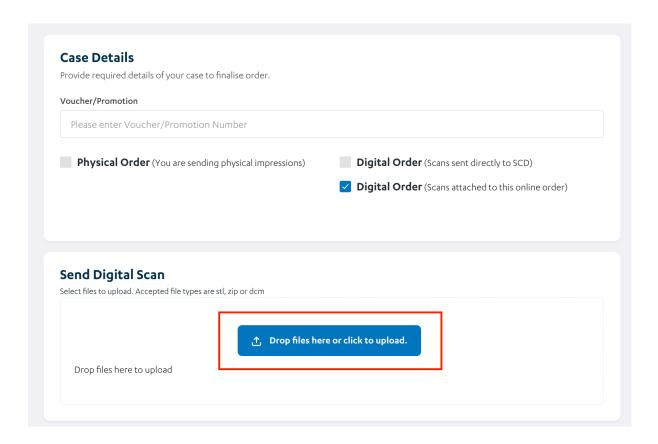
To finalise your order, you must select if an order is physical OR digital.

- -Select Physical Order if you are only sending physical impressions.
- Select Digital Order(scans sent directly to SCD), if you are sending instructions only, and have already sent us scans directly from your scanner.
- Select Digital Order (Scans attached to this online order), if you have exported your scans from your scanner and you are using your SCD portal to upload them.

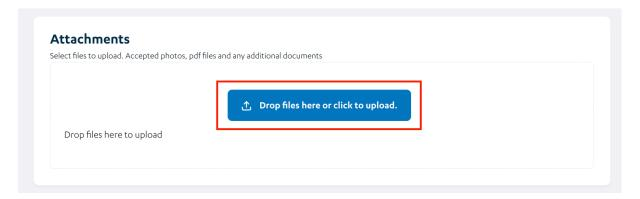




After selecting Digital Order, please upload your scans under Click on the Drop files here or click to upload button to upload scans (in STL or dcm format only)



Note: If you have any photos or any additional documents for your order, either physical or digital, please go to Attachments section and upload your files there.





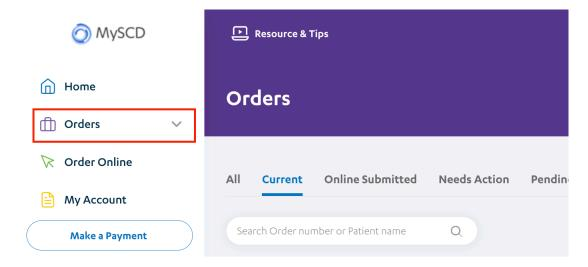
10. Review and edit your order if needed.

Review Items		<u>Add/Chang</u>
Crown		
Tooth selection	16	
Material Type	FMZir	
Shade	Vita classic	
Colour	A2	
Occlusal Staining	Medium	
Value	Medium	
Embrasure	Open	
Occlusal Contact	Light	
Present Tooth or Stump Shade	2A	
Range	SCD Range	
Additional Instruction		
	Place Order	

Your order has been placed!	
Your order reference Order number is 10406899	
Print lab sheet	
Book a pick up	
Dispatch times	



11. You can check your orders by clicking 'Orders' on the left of the dashboard menu.



To view a submitted order and print the lab sheet of the order, go to the right hand side and display the three vertical dots.



Please Note: To submit digital scan files for TrioClearTM aligners, please log in to the TrioClearTM submission portal and upload the file directly.

If you have any questions, please email nzdigital@scdlab.com or give us a call on 09 379 9778.